

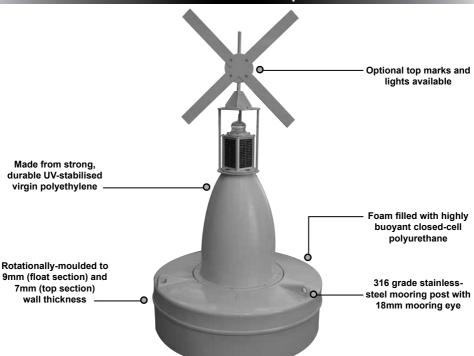


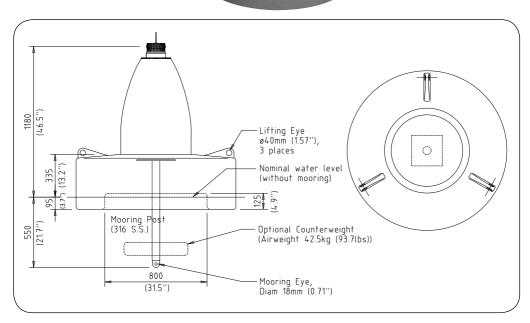
## **SLB1250**

1250mm dia. Navigation Buoy Installation & Service Manual



## **Product Features & Technical Specifications**



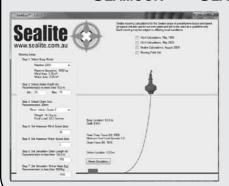




### **Table of Contents**

Introduction	Page 4
Sealite Buoy Division	Page 4
Why Choose Polyethylene Buoys?	Page 4
Mooring Requirements & Regulations	Page 4
SLB1250 Navigation Buoy	Page 5
Product Components	Page 6
Assembly Instructions	Page 7
Mooring Instructions	Page 8
Marine Buoy Maintenance	Page 10
Sealite Buoy Warranty	Page 11

## SEAMOOR TM - SEALITE MOORING CALCULATOR



As a service to valued customers, Sealite has developed an advanced mooring calculator based in IALA guidelines and experience from major users.

The system simulates site mooring based on local conditions.

Contact Sealite today for a FREE copy.

Version No.	Description	Date	Approved
1.0	Manual Launch	July 2010	M. Henry
2.0	Update: Quality Logo	July 2011	J. Dore
2.1	Update: Spec table	May 2012	J. Dore



#### Introduction

Congratulations! By choosing to purchase a Sealite Buoy, you have become the owner of one of the most advanced rotationally-moulded polyethylene marine buoys in the world.

Sealite Pty Ltd has been manufacturing buoys for over 25 years, and particular care has been taken to ensure your buoy gives years of service.

As a commitment to producing the highest quality products for our customers, Sealite has been independently certified as complying with the requirements of ISO9001:2008 quality management system.

By taking a few moments to browse through this booklet, you will become familiar with the versatility of your buoy, and be able to maximise its operating function.

## **Sealite Buoy Division**

Sealite marine buoys are manufactured on-site from rotationally-moulded UV-stabilised polyethylene, and are designed to offer a low-maintenance, high visibility solution to marine navigation.

The Sealite buoy division provides turn-key production of navigation buoys. From tooling development, raw materials selection, and production, to final testing and inspection, Sealite guarantees superior quality and fast turn-around times.

Sealite's buoy products are available in a wide range of configurations and sizes, and can be economically shipped worldwide.

### Why Choose Polyethylene Buoys?

- No painting
- · Inhibits growth
- Increased interval between servicing
- Routine maintenance on location
- Easily repaired in the unlikely event of damage
- Lightweight for ease of deployment and maintenance
- Environmentally friendly no use of toxic antifouling paint

## **Mooring Requirements & Regulations**

Please contact your local authority for any specific requirements regarding the deployment of buoys.

IALA also has guidelines and recommendations that should be followed.

All information given in this manual is advisory only. Please consult with your local authority before deploying your buoy products.

Local conditions that need to be considered include:-

- Water depth
- Maximum currents
- Maximum wind speeds
- · Sinker size and weight



## **SLB1250 Navigation Buoy**

The Sealite SLB1250 is a 1250mm dia. Navigation Buoy and has proven its superior performance in many parts of Australia and around the world for long-range river and sea navigation.

The base is moulded in one-piece, strong, UV-stabilised polyethylene - filled with highly buoyant polyurethane.

A powder-coated extension pole may be supplied to increase the focal height of the Sealite Lantern, as well as an extra base section for extra buoyancy.

#### **SPECIFICATIONS** •

#### **General Characteristics**

Available Colours Focal Plane Height (mm/inches) Total Float Volume (Itrs/US gallon) Nominal Freeboard (mm/inches) Nominal Draft (mm/inches) Reserve Buoyancy (kgs/lbs) Maximum Mooring Load (kgs/lbs)

Draft, Maximum (mm/inches) Freeboard, Minimum (mm/inches) Submergence (kg/cm, lb/inches)

Visual Area (m<sup>2</sup>/ft<sup>2</sup>)

#### **Physical Characteristics**

Material

Wall Thickness (mm/inches)

Ballast (kg/lbs) Filling

Height (mm/inches) Width (mm/inches)

Mass (kg/lbs)

Product Life Expectancy

#### Certifications

Quality Assurance

#### Intellectual Property

**Trademarks** 

Warranty \* **Lantern Options** 

**Options Available** 

Red, Green, White, Yellow as per IALA Recommendations

 $1180 / 46^{1}/_{2}$ 

610 / 161

 $335 / 13^{1}/8$ 

550 / 21<sup>2</sup>/<sub>3</sub>

155 / 342

155 / 342

675 / 26<sup>2</sup>/3

210 / 8<sup>1</sup>/<sub>3</sub>

12.5 / 70

0.8 / 8.6

Rotationally-moulded UV-stabilized virgin polyethylene,

316-grade stainless steel mooring pole

9 / 3/8 (float section). 7 / 1/4 (top section) 30 / 66 external counter-weight (optional)

Closed-cell polyurethane foam (float section)

1180 / 461/2

1250 / 491/4

70 / 154

Up to 12 years

ISO9001:2008

SEALITE® is a reaistered trademark of Sealite Ptv Ltd

Sealite SL15, SL60, SL70 or SLC310 lantern

- · Mould-in graphics
- Sealite IALA recommended top marks
- External ballast
- Radar reflector

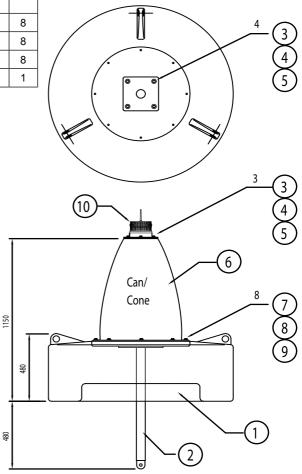
Specifications subject to change or variation without notice Subject to standard terms and conditions





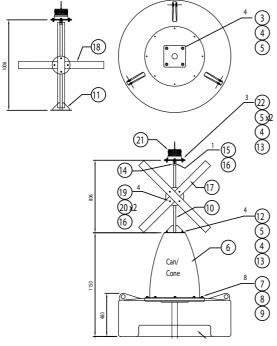
## **SLB1250 Product Components**

No	Description	Qty
1	SLB1250 Float (with internal fill)	1
2	SLB1250 Mooring Post (standard length shown)	1
3	S/S Socket Head Cap Screw, Ø8 x 20 (min Grade 70)	7
4	S/S Spring Washer, Ø8	7
5	S/S Washer, Ø8 x 31 OD	7
6	SLB1250 Cone or SLB1250 Can (without internal brace)	1
7	S/S Bolt, Ø10 x 45 (min Grade 70)	8
8	S/S Spring Washer, Ø10	8
9	S/S Penny Washer, Ø10 x 31 OD	8
10	Lantern (SL60 shown)	1





# SLB1250 with IALA Top Mark: St Andrew's Cross or Wreck



		T -
No	Description	Qty
1	SLB1250 Float (with internal fill)	1
2	SLB1250 Mooring Post	1
	(standard length shown)	
3	o/o odoket rieda oap oorew,	
	Ø8 x 20 (min Grade 70)	
4	S/S Spring Washer, Ø8	11
5	S/S Penny Washer, Ø8 x 31 OD	
6	SLB1250 Cone or Can	1
	(with internal brace)	
7	S/S Bolt, Ø10 x 45 (min Grade 70)	8
8	S/S Spring Washer, Ø10	8
9	S/S Penny Washer, Ø10 x 31 OD	8
10	IALA Top Mark - St Andrew's Cross	1
	(post)	
11	IALA Top Mark - Wreck (post)	1
<b>12</b> S/S Bolt, Ø10 x 65 (min Grade 70)		4
	pre installed	7
	13 S/S Plain Nut, Ø8 (min Grade 70)	
14	SLB1250 Top Mark lantern Mount	1
15	S/S Bolt, Ø6 x 40 (min Grade 70)	1
16	S/S Self Locking Nut, Ø6	5
17	IALA Top Mark - St Andrew's Cross	1
18	IALA Top Mark - Wreck	1
19	S/S Bolt, Ø6 x 16 (min Grade 70)	4
20	S/S Flat Washer, Ø6	8
21	Lantern (SL60 Shown)	1
22	S/S Socket Head Cap Screw,	3
	Ø8 x 25 (min Grade 70)	

## **SLB1250 Assembly Instructions**

#### **Check Components**

- Unload all components from crate or container.
- Check all components are complete and correct. Use assembly diagram on following page for full list of components.

#### **Assembly**

- Fit the mooring post through the float section and secure into place using 4 x M8 x 20 socket head cap screws, spring washers and flat washers.
- Fit the top section to the float section using 8x M10 x 45mm stainless steel bolts, M10 x 31 flat washers and M10 spring washers.
- Fit the top mark assembly and lantern to the top section using M8 x 65 (pre-assembled), M8 x 31
   OD flat washer, M8 spring washer and M8 nuts.
- Check the light operation. Cover light with a dark jacket or towel and allow 60 seconds for the light to activate.
- Fit the D shackle to the mooring point.



## **SLB1250 Mooring Instructions**

#### **Check Components**

Unpack all Mooring and check all components are complete and correct.

#### **Prepare & Attach Chain**

Fit and secure 1 x Ø16mm Shackle and 1 x Ø16mm Swivel Eye to the base of the bridle.

**Note:** All Shackles must be positively locked. For example use 3mm Stainless Steel wire to lock the pin eye, or use a use a shackle pin with nut and split pin.

Fit and secure a length of chain to the Swivel Eye using 1 x Ø16mm Shackle.

Note: Please use the guides below to determine the correct chain size and length.

#### **Attach Mooring Block**

- Fit and secure the Chain to the Mooring Block.
- · The Buoy is now ready for deployment.

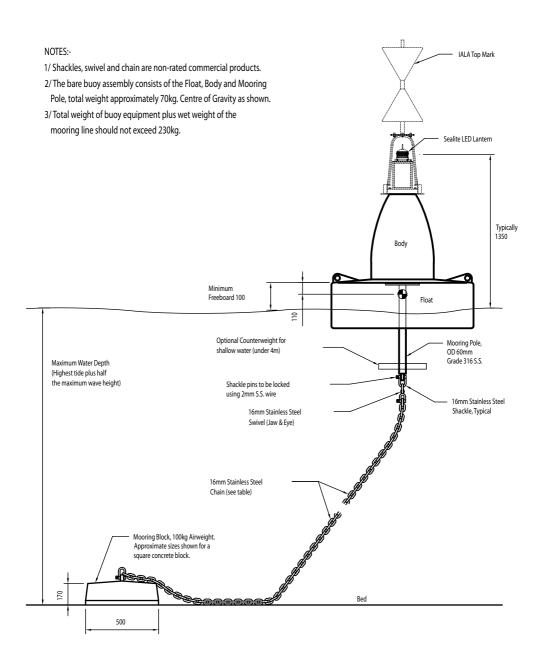
#### Chain Length Guide

	Recommended Length of Chain	Maximum Water Depth
Best Practice	3 x Water Depth	17.5m
For Reduced Water Circle (use only where current <2kts)	Not less thank 2 x Water Depth	25m

#### Note:

Recommendations given herein are advisory only. As each buoy installation varies, the buoy operator should establish fitness for purpose prior to installation







## **Marine Buoy Maintenance**

Sealite Marine Buoys are designed to require very little maintenance. We recommend the buoy be inspected annually. Inspection may need to increase depending on the local conditions and the position of the buoy.

IALA Recommendation AISM E-107 suggests moorings are inspected annually.

#### Marine Buoy - Annual Maintenance

- · Visually inspect buoy for damage.
- Inspect the top mark for any damage. Repair any broken or damaged section.
- Clean buoy of animal debris.

#### Mooring - Annual Maintenance

- Check and clear the tail and ride chains from shells and algae.
- Check for wear on any shackle axis and check the tapered pins. Any worn shackles must be replaced.
- Check the free movement of each swivel around its head. If any swivel head sticks it must be replaced.
- Check every link of the thrash length of the chain. Check the diameter of the nips and sides and also inspect the welds on every link.
- If depth allows, a worn riding chain may be reversed.
- Change a chain when any link shows excessive wear.
- Chain must be replaced if any link wears to less than 3/5 of the original diameter.

#### Mooring - Biannual Maintenance

· Inspect the ground chain and sinker.

#### Lantern - Maintenance

Please refer to the Installation Manual for the specific marine lantern fitted to the buoy.



## **Sealite Buoy Warranty V2.1**

#### **Activating the Warranty**

Upon purchase, the Sealite Pty Ltd warranty must be activated for recognition of future claims. To do this you have two (2) options:

- Postal Registration please complete the Sealite Warranty Registration Card and return to Sealite within 30 days of your purchase.
- 2. Online Registration please complete the Online Registration Form at; www.sealite.com

Sealite Pty Ltd will repair or replace your buoy product in the event of failure for a period of up to twelve months (small buoy products less than 1500mm diameter) & a period of up to five years (large buoy products 1500mm diameter & larger) from the date of purchase.

The unit must be returned to Sealite freight prepaid.

#### **Warranty Terms**

- 1. Sealite Pty Ltd warrants that any rotationally-moulded buoy products ("Buoy Products") will be free from defective materials and workmanship under normal and intended use, subject to the conditions hereinafter set forth, for a period of twelve (12) months for small buoy products up to under 1500mm diameter, and for a period of five (5) years for large buoy products including and over 1500mm in diameter from the date of purchase by the original purchaser.
- Sealite Pty Ltd will repair or replace, at Sealite's sole discretion, any Buoy Products found to be defective in material and workmanship in the relevant warranty period so long as the Warranty Conditions (set out below) are satisfied.

#### **Warranty Conditions**

This Warranty is subject to the following conditions and limitations;

- 1. The warranty is applicable to buoys manufactured from 1/1/2009.
- 2. The warranty is void and inapplicable if:
  - a. the product has been used or handled other than in accordance with the instructions in the owner's manual and any other information or instructions provided to the customer by Sealite;
  - b. the product has been deliberately abused, or misused, damaged by accident or neglect or in being transported; or
  - the defect is due to the product being repaired or tampered with by anyone other than Sealite or authorised Sealite repair personnel.
- The customer must give Sealite Pty Ltd notice of any defect with the product within 30 days of the customer becoming aware of the defect.
- No modifications to the original specifications determined by Sealite shall be made without written approval of Sealite Pty Ltd.
- 5. The product must be packed and returned to Sealite Pty Ltd by the customer at his or her sole expense. Sealite Pty Ltd will pay return freight of its choice. A returned product must be accompanied by a written description of the defect and a photocopy of the original purchase receipt. This receipt must clearly list model and serial number, the date of purchase, the name and address of the purchaser and authorised dealer and the price paid by the purchaser. On receipt of the product, Sealite Pty Ltd will assess the product and advise the customer as to whether the claimed defect is covered by this warranty.
- Sealite Pty Ltd reserves the right to modify the design of any product without obligation to purchasers of previously manufactured products and to change the prices or specifications of any product without notice or obligation to any person.

#### Limitation of Liability

To the extent permitted by section 68A of the Trade Practices Act 1974 (Cth), the liability of Sealite Pty Ltd under this Warranty will be, at the option of Sealite Pty Ltd, limited to either the replacement or repair of any defective product covered by this Warranty. Sealite will not be liable to Buyer for consequential damages resulting from any defect or deficiencies.

#### **Limited to Original Purchaser**

This Warranty is for the sole benefit of the original purchaser of the covered product and shall not extend to any subsequent purchaser of the product.

#### Miscellaneous

Apart from the specific warranties provided under this warranty, all other express or implied warranties relating to the above product is hereby excluded to the fullest extent allowable under law. The warranty does not extend to any lost profits, loss of good will or any indirect, incidental or consequential costs or damages or losses incurred by the purchaser as a result of any defect with the covered product.

#### Warrantor

Sealite Pty Ltd has authorised distribution in many countries of the world. In each country, the authorised importing distributor has accepted the responsibility for warranty of products sold by distributor. Warranty service should normally be obtained from the importing distributor from whom you purchased your product. In the event of service required beyond the capability of the importer, Sealite Pty Ltd will fulfil the conditions of the warranty. Such product must be returned at the owner's expense to the Sealite Pty Ltd factory, together with a photocopy of the bill of sale for that product, a detailed description of the problem, and any information necessary for return shipment.

Information in this manual is subject to change without notice and does not represent a commitment on the part of the vendor.

Sealite products are subject to certain Australian and worldwide patent applications.



## **Other Sealite Products Available**



Marine Lanterns (1-12nm+)



Monitoring & Control Systems



**Bridge & Barge Lights** 



Marine Buoys (up to 3mt in diameter)



Mooring Systems & Accessories



#### **Head Office**

Sealite Pty Ltd 11 Industrial Drive Somerville, Vic 3912 Australia

Tel: +61 3 5977 6128 Fax: +61 3 5977 6124 Email: info@sealite.com Internet: www.sealite.com









